




COVERMATE 1 POP DISPLAY SET-UP INSTRUCTIONS



- Fold flaps in sequence (A), (B) then (C).
 Tuck tab (D) into slot along score.





- 3. Rotate display over.
- **4.** Fold flaps (E) then (F) inside, followed by flaps (G) and (H) until locked into position.



5. Turn display upright **6.** Insert header between flaps in back of the display.



Finished Covermate 1 Display